RS1AH – RS1MH

Taiwan Semiconductor

1A, 50V - 1000V Fast Surface Mount Rectifier

FEATURES

• AEC-Q101 qualified

TAIWAN

• Glass passivated chip junction

EMICONDUCTOR

- Ideal for automated placement
- Fast switching for high efficiency
- Moisture sensitivity level: level 1, per J-STD-020
- RoHS Compliant
- Halogen-free

APPLICATIONS

- DC to DC converter
- Automotive application
- Car lighting
- Snubber
- General purpose

MECHANICAL DATA

- Case: DO-214AC (SMA)
- Molding compound meets UL 94V-0 flammability rating
- Terminal: Matte tin plated leads, solderable per J-STD-002
- Meet JESD 201 class 2 whisker test
- Polarity: Indicated by cathode band
- Weight: 0.060g (approximately)

KEY PARAMETERS					
PARAMETER	VALUE	UNIT			
lf	1	А			
V _{RRM}	50 - 1000	V			
IFSM	30	А			
T _{J MAX}	175	°C			
Package	DO-214AC (SMA)				
Configuration	Single die				



HALOGEN



DO-214AC (SMA)



ABSOLUTE MAXIMUM RATINGS (T _A = 25°C unless otherwise noted)									
PARAMETER	SYMBOL	RS 1AH	RS 1BH	RS 1DH	RS 1GH	RS 1JH	RS 1KH	RS 1MH	UNIT
Marking code on the device		RS1A	RS1B	RS1D	RS1G	RS1J	RS1K	RS1M	
Repetitive peak reverse voltage	V _{RRM}	50	100	200	400	600	800	1000	V
Reverse voltage, total rms value	V _{R(RMS)}	35	70	140	280	420	560	700	V
Forward current	l _F				1				А
Peak forward surge current, 8.3ms single half sine wave superimposed on rated load	IFSM	30				A			
Junction temperature	TJ	- 55 to +175				°C			
Storage temperature	T _{STG}	- 55 to +175				°C			





THERMAL PERFORMANCE						
PARAMETER	SYMBOL	ТҮР	UNIT			
Junction-to-ambient thermal resistance	Reja	105	°C/W			
Junction-to-lead thermal resistance	Rejl	30	°C/W			

ELECTRICAL SPECIFICATIONS (T _A = 25°C unless otherwise noted)						
PARAMETER		CONDITIONS	SYMBOL	ТҮР	MAX	UNIT
Forward voltage ⁽¹⁾		I _F = 1A, T _J = 25°C	VF	-	1.3	V
Reverse current @ rated $V_R^{(2)}$		T _J = 25°C		-	5	μA
		T _J = 125°C	l _R	-	50	μA
Junction capacitance		1MHz, V _R = 4.0V	CJ	10	-	pF
Reverse recovery time	RS1AH RS1BH RS1DH RS1GH	I _F = 0.5A, I _R = 1.0A,	trr	-	150	ns
	RS1JH	I _{rr} = 0.25A		-	250	ns
	RS1KH RS1MH			-	500	ns

Notes:

- 1. Pulse test with PW = 0.3ms
- 2. Pulse test with PW = 30ms

ORDERING INFORMATION					
ORDERING CODE ⁽¹⁾	PACKAGE	PACKING			
RS1xH	DO-214AC (SMA)	7,500 / Tape & Reel			

Notes:

1. "x" defines voltage from 50V(RS1AH) to 1000V(RS1MH)



CHARACTERISTICS CURVES

 $(T_A = 25^{\circ}C \text{ unless otherwise noted})$

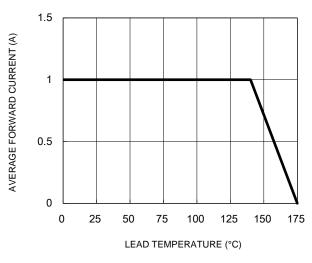
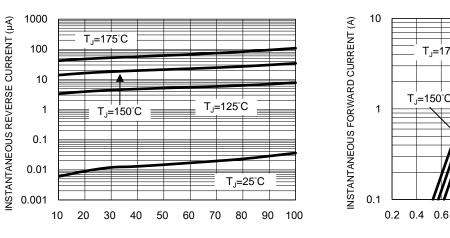


Fig.1 Forward Current Derating Curve

Fig.3 Typical Reverse Characteristics



PERCENT OF RATED PEAK REVERSE VOLTAGE (%)

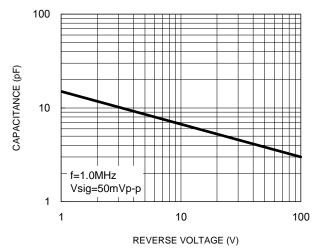


Fig.2 Typical Junction Capacitance

Fig.4 Typical Forward Characteristics

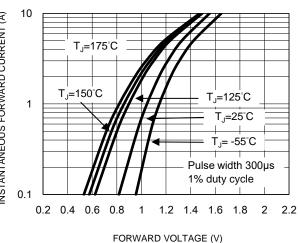
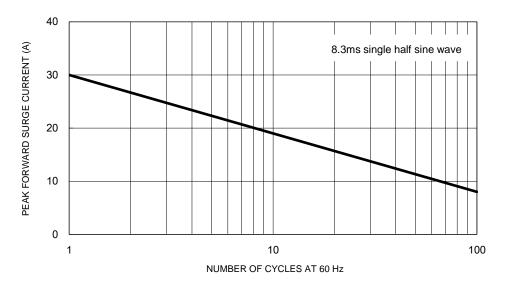


Fig.5 Maximum Non-Repetitive Forward Surge Current





CHARACTERISTICS CURVES

 $(T_A = 25^{\circ}C \text{ unless otherwise noted})$

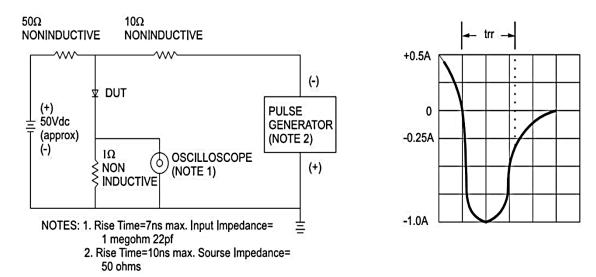
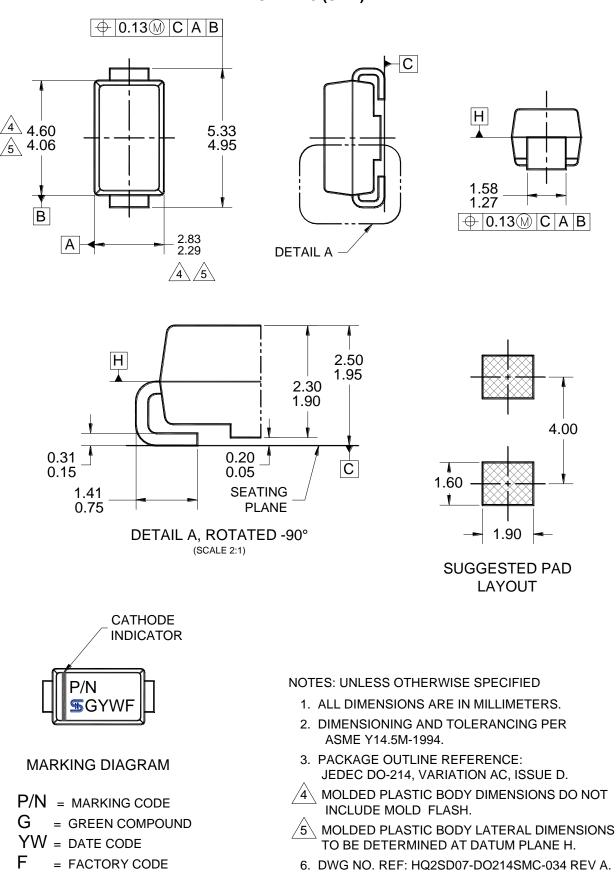


Fig.6 Reverse Recovery Time Characteristic and Test Circuit Diagram



TAIWAN

PACKAGE OUTLINE DIMENSIONS





Taiwan Semiconductor

Notice

Specifications of the products displayed herein are subject to change without notice. TSC or anyone on its behalf, assumes no responsibility or liability for any errors or inaccuracies.

Purchasers are solely responsible for the choice, selection, and use of TSC products and TSC assumes no liability for application assistance or the design of Purchasers' products.

Information contained herein is intended to provide a product description only. No license, express or implied, to any intellectual property rights is granted by this document. Except as provided in TSC's terms and conditions of sale for such products, TSC assumes no liability whatsoever, and disclaims any express or implied warranty, relating to sale and/or use of TSC products including liability or warranties relating to fitness for a particular purpose, merchantability, or infringement of any patent, copyright, or other intellectual property right.

The products shown herein are not designed for use in medical, life-saving, or life-sustaining applications. Customers using or selling these products for use in such applications do so at their own risk and agree to fully indemnify TSC for any damages resulting from such improper use or sale.